Single sided

See through

Corner

Bay

PRODIGY / PROUDLY HANDCRAFTED IN NORTH AMERICA

PRODIGY / COMMERCIAL GRADE







BEAUTY, CREATIVITY

PRODIGY

Single Sided See through

QUICK DIMENSIONS

	0 '											
	PC3											
		FRAM.		FRAM.	UNIT	FRAM.	UNIT	FRAM.		FRAM.	UNIT	FRAM.
F.WIDTH	401/4	421/4	521/4	541/4	641/4	661/4	761/4	78¼	881/4	901⁄4	1001/4	1021/4
HEIGHT	231/4	263/16	231/4	263/16	231/4	263/16	231/4	263/16	231/4	263/16	231/4	263/16
SS DEPTH	197/8	191⁄4	197/8	191/4	197/8	191/4	197/8	19¼	197/8	19¼	197/8	191⁄4
ST DEPTH	197/8	187⁄16	197/8	187/16	197/8	187/16	197/8	187⁄16	197/8	187/16	197/8	187/16
VIEWING	36 × H		48×H		60 × H		72 × H		84×H		96 × H	

Unit dimensions do not include mounting flanges

Standard

COOL-Pack glass system

Multi-color LED lighting

Intake dampers

Choice of glass media

Options

Speckled stones, driftwood

Indoor-Outdoor seal kit for see through units

Black reflective glass‡

Flue gas dampers

[‡] Standard in PC420 PC52

Plus glass height

RTILLISTING

PC**3**N* / 40,000 PC**4**N* / 50,000 PC**5**N* / 75,000

PC**6**N* /88,000 PC**7**N* /100,000 PC**8**N* /112,000 PC**3**L* / 31,000 PC**4**L* / 52,000 PC**5**L* / 64,000 PC**6**L*./78,000 PC**7**L*./105,000 PC**8**L*./120,000

Features

All glass barriers, no screen required

Zero clearance

Compatible with home automation systems

Commercial grade valve, burner and control system

AVAILABLE DIMENSIONS 60" -36" -30" -

20"-12" -

Indoor-Outdoor

Bridge the ample beauty of the outdoors with the comfort of your indoor space. Any size see-through prodigy can be transformed into a fully sealed indooroutdoor unit with the addition of a kit.

MONTIGO / PRODIGY / PCST860 / DRIFTWOOD + SPECKLED STONES / INDOOR OUTDOOR KIT



PRODIGY

Bay Corne

QUICK DIMENSIONS

	PC3											
	UNIT	FRAM.	UNIT	FRAM.	UNIT	FRAM.		FRAM.	UNIT	FRAM.		FRAM.
BAY WIDTH	437/8	42%16	55%	54%16	67%	66%16	79%	78%16	91%	90%16	103%	102%16
COR.WIDTH	437/8	431/4	55%	551/4	67%	671/4	79%	79¼	91%	91¼	103%	1031/4
HEIGHT	231/4	263/16	231/4	263/16	231/4	263/16	231/4	263/16	231/4	263/16	231/4	263/16
DEPTH	197/8	19¼	197/8	191⁄4	197/8	191⁄4	19%	191⁄4	197/8	191⁄4	197/8	191⁄4
BAY VIEW	39½× H		511	2×H	63½×H 75½×H 87½×H		2×H	991/	ž×Η			
COR.VIEW	43½×H		551/	2×H	67½×H		791/	2×H	91½	Σ×Η	1031	/2×H

Unit dimensions do not include mounting flanges

Standard

COOL-Pack glass system

Multi-color LED lighting

Intake dampers

Choice of glass media

Options

Speckled stones, driftwood

Black reflective glass

Flue gas dampers

Plus glass heigh

BTU LISTING

PC**3**N* / 40,000 PC**4**N* / 50,000 PC**5**N* / 75,000 PC**6**N* /88,000 PC**7**N* /100,000 PC**8**N* /112,000 PC**3**L* / 31,000 PC**4**L* / 52,000 PC**5**L* / 64,000 PC**6**L* / 78,000 PC**7**L* / 105,000 PC**8**L* / 120,000

Features

All glass barriers, no screen required

Zero clearance

Compatible with home automation systems

Commercial grade valve, burner and control system

10mm glass

TH IN AN

10mm glass









Unit Specifications

PRODIGY QUICKSHIP

The following units are stocked and feature premium Glacier firestones and pre-installed black reflective glass panels. Natural gas only. PC420 PC520 PC620 PC820

	BTU Natural Gas	BTU Liquid Propane	Intake venting	Required B vent	Electrical	requirements		Powevent Roof	I W	rowevent wall		Powevent Inline		Total area of free air intake	
PC**3****	40,000	31,000	2 x 6"	8"	Single I 200–24		PCS	BFPV-R03-08	PCSBFPV	′-W03-08	PCING	PV-L03	8-08	56.52 sq.ir	nches
PC**4***	50,000	52,000	2 x 8"	10"		Single Phase 200–240VAC		BFPV-R03-10	PCSBFPV	/-W03-10	PCING	iPV-L03	3-10	100.48 sq.inches	
PC**5***	75,000	64,000	2 x 8"	10"		Single Phase 200–240VAC		BFPV-R03-10	PCSBFPV	/-W03-10	PCING	GPV-L03-10		100.48 sq.inches	
PC**6***	88,000	78,000	2 x 8"	10"		Single Phase 200–240VAC		BFPV-R03-10	PCSBFPV	/-W03-10	PCING	NGPV-L03-10		100.48 sq.i	nches
PC**7***	100,000	105,000	2 x 8"	10"	Single F 200–24		PCS	BFPV-R03-10	PCSBFPV	/-W03-10	PCINGPV-L03-		3-10	100.48 sq.inches	
PC**8****	112,000	120,000	2 x 10"	12"	Single (200–24		PCS	BFPV-R03-12	PCSBFPV	/-W03-12	PCING	iPV-L03	3-12	157 sq. in	ches
Body finish	Flue location	Intake vent	locations		COOL- Pack glass temp.	Burner style		Fuel		Controls		Control cable	Wall switch	Damper cable	
Matte black	Тор	Top bo	th sides		low as °F (46°C)	See cha	art	Natural gas or propane		ff wall swi		50′	25′	50′x2	

SHIPPING WEIGHT (TOTAL CRATED WEIGHT, FIREPLACE AND POWER VENT)

	12" High	20" High	30" High	36" High	60" High
3	690lb	745lb	800lb	850lb	1,060lb
4	770lb	845lb	920lb	990lb	1,220lb
5	850lb	945lb	1,040lb	1,130lb	1,380lb
6	930lb	1,045lb	1,160lb	1,270lb	1,540lb
7	1,010lb	1,145lb	1,280lb	1,410lb	1,700lb
8	1,090lb	1,245lb	1,400lb	1,550lb	1,860lb

Dimension table is based on single sided examples, multi-sided units may fluctuate. Weight table is for estimation purposes only, actual weight depends on a variety of factors such as power vent type and media choice.

STANDARD BURNER STYLE (HIGH-LOW OR RIBBON)

	PC3	PC4	PC5	PC6	PC7	PC8
	BURNER STYLE	BURNER STYLE	BURNER STYLE	BURNER STYLE	BURNER STYLE	BURNER STYLE
60"	ribbon	high ⁻ low	high-low	high ⁻ low	high ⁻ low	high-low
36"	ribbon	high-low	high-low	high-low	high-low	high-low
30"	ribbon	high-low	high-low	high-low	high-low	high-low
20"	ribbon	high-low	high-low	high-low	high-low	high-low
12"	ribbon	ribbon	ribbon	ribbon	ribbon	ribbon



RIBBON BURNER HIGH-LOW BURNER

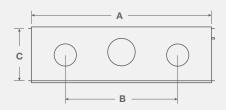
Unit Dimensions

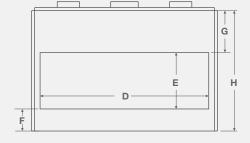
FLANGE DIMENSIONS

1" mounting flanges are removable and vary in location based on the unit configuration. Flanges on the Single sided and See through units are set back 5/8". Additionally, the flange on the top of all Prodigy configurations is set back 5/8".



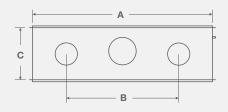
PRODIGY SINGLE SIDED DIMENSIONS

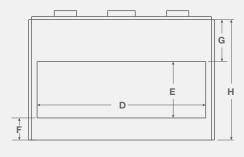






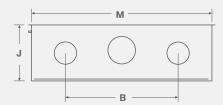
PRODIGY SEE THROUGH DIMENSIONS

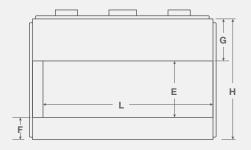






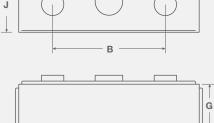
PRODIGY CORNER DIMENSIONS



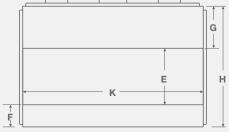


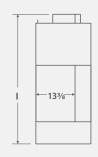


PRODIGY BAY DIMENSIONS



M

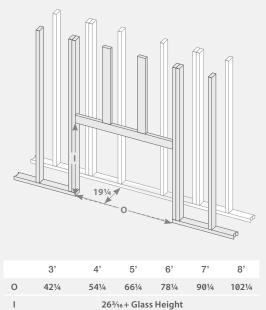




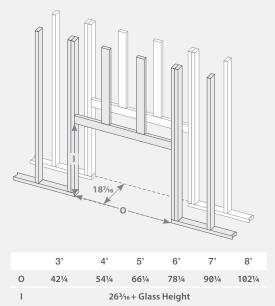
	AIR INTAKE	EXHAUST	Α	В	c	D	E	F	G	н	1	J	K	L	М
8	2X10	12"	1001/4	60	185/8	95½							1031/2	99¾	103%
7	2X8	10"	881/4	56		831/2	12, 20, 30, 81/8 36,		151/8	23¼+ Glass	26 ³ / ₁₆ + Glass	197/8	911/2	87¾	91%
6	2X8	10"	761/4	48		711/2		81%					791/2	75¾	79 %
5	2X8	10"	641/4	40	10/6	591/2		13/0	Height	Height	12/8	671/2	63¾	671/8	
4	2X8	10"	521/4	32		471/2	60	60					551/2	51¾	55%
3	2X6	8"	401/4	24		35½							431/2	39¾	437/8

Unit Framing Rough-in

PRODIGY SINGLE SIDED FRAMING ROUGH IN

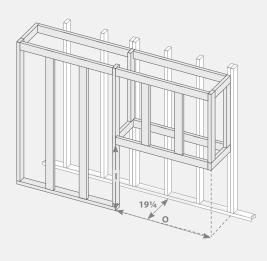


PRODIGY SEE THROUGH FRAMING ROUGH IN



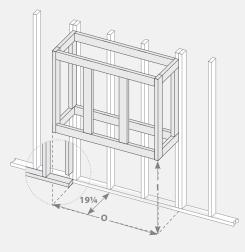
"O" dimension allows the unit to be pushed into place with the mounting flanges still installed. Once the unit is in place, add studs behind the mounting flanges to properly secure.

PRODIGY CORNER FRAMING ROUGH IN



	3'	4'	5'	6'	7'	8'
0	431/4	551/4	671/4	791/4	911⁄4	1031/4
1		263	%s+Glas	s Height		

PRODIGY BAY FRAMING ROUGH IN



	3'	4'	5'	6'	7'	8'					
0	421/16	54%16	66%	78%16	90%16	1021/16					
1	263/16 + Glass Height										

1976: The Days Before Gas Fireplaces

In 1976, Montigo president and founder, Dan Binzer in 1976, Montigo president and founder, Dan Binzer, started installing zero-clearance wood burning fireplaces for local builders in Vancouver, BC. Over the years, demand grew for a gas alternative, and Dan engineered and manufactured the first ever sandpan logset. The logset was installed in a zero-clearance wood burning fireplaces shell, resulting in one of the first zero-clearance gas fireplaces on the market.

1985: Gas Fireplace Manufacturing Begins

Demand for gas grew rapidly, especially among multi-unit developments so Dan Binzer started a company called Canadian Heating that would offer full service design, engineering and manufacturing for gas fireplaces. Under the Montigo brand, Canadian Heating began manufacturing and selling a wide selection of zero-clearance gas fireplaces throughout Canada and in 1985 development began for the latest and greatest in gas fireplace technology – direct venting.

1994: Manufacturing Excellence is Achieved

Development and advancement of the gas fireplace continued over the years with continual developments to improve the efficiency of the fireplaces and perfected manufacturing processes to deliver an optimum fireplace each and every time – even for completely custom units.

Present: Leading the Way with Modern Fireplace Design

As one of the first to bring a linear designed fireplace to market, Montigo now offers the largest selection of linear fireplaces demanded by designers, architects and homeowners wanting to create a modern and contemporary space and homeowners wanting to create a modern and contemporary space.



🔔 WARNING

Some materials used in the manufacturing process of this product can expose you to Benzene which is known in the State of California to cause cancer and birth defects or other reproductive harm. For more information go to www.P65warnings.ca.gov

for more inspiration go to www.montigo.com



